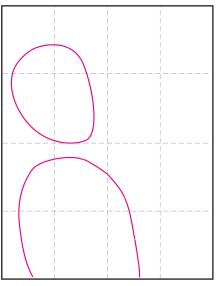
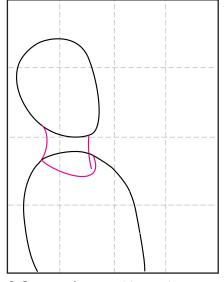
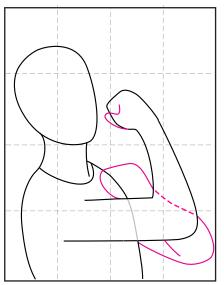
"We Can Do It!" Self Portrait



1. Draw the head and basic body shape.



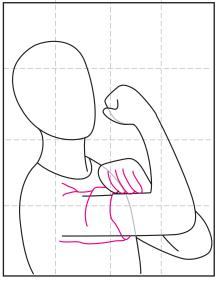
2. Connect the two with a neck.




4. Add a thumb, draw the other arm.



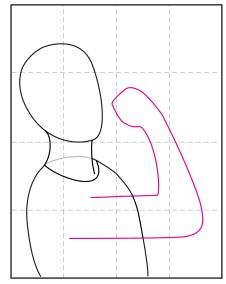
7. Add the hair as needed, and the ear.




5. Add fingers to the hand, add sleeve.



8. Erase line and add caption on top.



3. Erase line, draw the right arm.



6. Draw the face, tilted and to the side.



9. Trace with a marker and color.

"We Can Do It!" Self Portrait

