
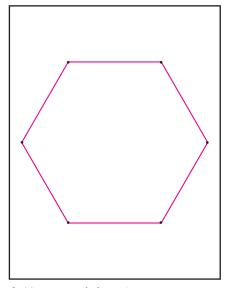
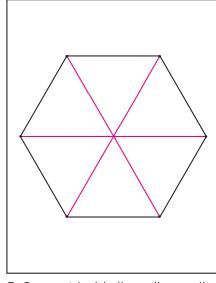
Draw a 3D Illusion Cube



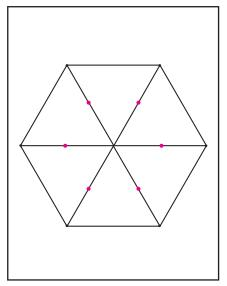
1. Print template page with dots.



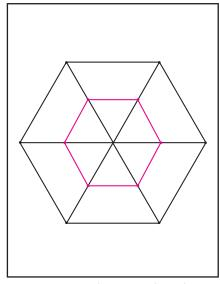
2. Use a straight edge to connect.



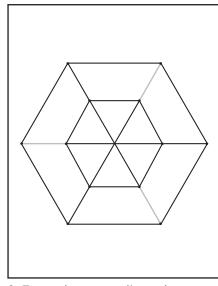
3. Connect inside lines diagonally.



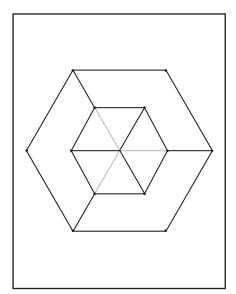
4. Add dots centered on each line.



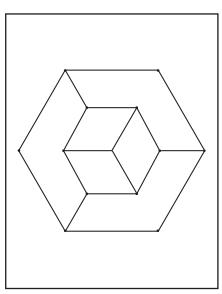
5. Connect with a straight edge.



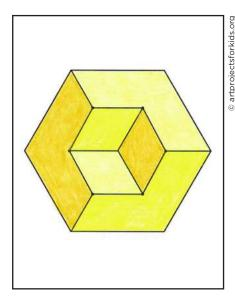
6. Erase three gray lines shown.



7. Erase three more.

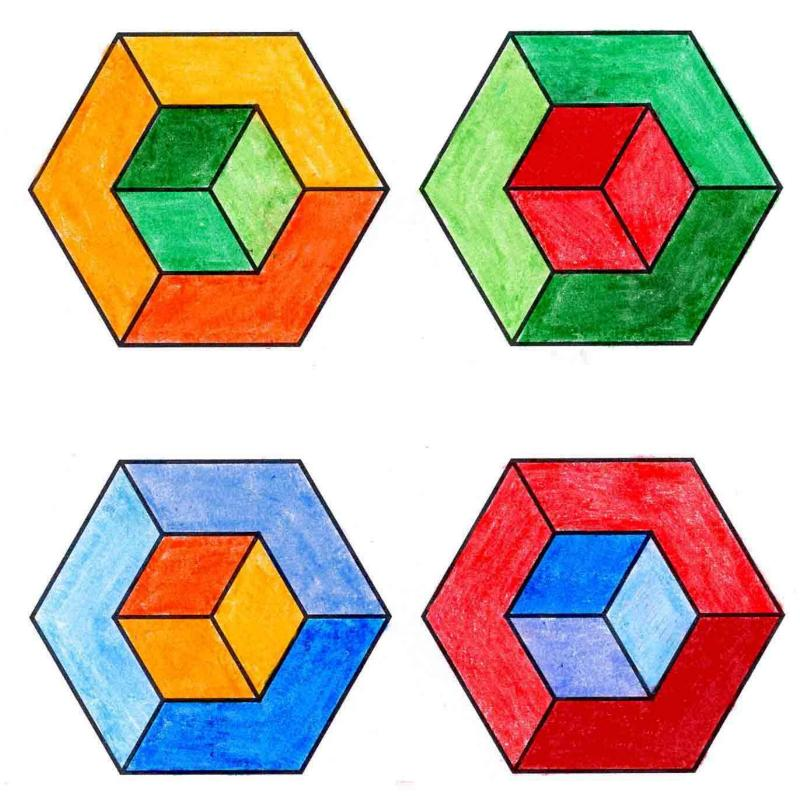


8. Trace with a marker.



9. Color with a light, medium and dark shade of one color.

3D Illusion Cubes



	•	•	
•			•
	•	•	

	•	•		•	•
•			• •		•
	•	•		•	•
	•	•		•	•
•			• •		•
	•	•		•	•